

# Post Op Instructions: Quadriceps/Patellar Tendon Repair Patella ORIF

PLEASE READ THESE INSTRUCTIONS COMPLETELY AND ASK FOR CLARIFICATION IF NECESSARY - DIRECT QUESTIONS TO YOUR NURSE BEFORE LEAVING THE SURGERY CENTER OR VIA PHONE/EMAIL TO OUR STAFF AFTER ARRIVING HOME

## **WOUND CARE**

- Keep leg in full extension in brace at all times.
- Loosen bandage if swelling or progressive numbness occurs in the extremity.
- It is normal for the joint to bleed and swell following surgery if blood soaks onto the ACE bandage, simply reinforce with additional gauze dressing for the remainder of the day and re-check. The ACE bandage can be laundered in a normal fashion and reused.
- Remove the ACE bandage and gauze 1 week after surgery. Leave SteriStrips (clear Band-Aids) on. It is optional to replace the gauze and re-wrap the ACE bandage.
- You may shower the next day after surgery, but do not take a bath or submerge your knee in water until your incisions are checked at your first post-op visit. Keep a waterproof bag over your leg to keep the dressing dry while showering. Your stitches are buried under the skin and will dissolve over time.
- You may have bruising around your knee that can track down your leg. If you notice that there is bruising on your thigh, knee, calf, ankle, or foot (and you don't have pain in these places), then don't worry, this is normal.

### **MEDICATIONS**

- You can begin the prescription pain medication provided to you upon arriving home and continue every 4-6 hours as needed for pain.
- Most patients will require some narcotic pain medication for a short period of time this can be taken as per the directions on the bottle.
- Common side effects of the pain medication are nausea, drowsiness, and constipation to decrease the side effects, take medication with food if constipation occurs, consider taking an over-the-counter laxative such as Dulcolax or Colace.
- If you are having problems with nausea and vomiting, contact the office to possibly have your medication changed (1-800-974-5633)
- Do not drive a car or operate machinery while taking narcotic medication.
- Ibuprofen 200-600mg (i.e. Advil) may be taken in between the narcotic pain medication to help smooth out the post-operative 'peaks and valleys', reduce the overall amount of pain medication required, and increase the time intervals between narcotic pain medication usage.
- A **blood thinning medication** may also be given to you. You will take this as instructed <u>starting the day after your</u> surgery. Continue to take this medication until your post-op appointment in the office.

## **ICE THERAPY**

- Beginning immediately following surgery, use the ice machine (when prescribed as directed for the first 2-3 days following surgery. Ice at your discretion thereafter.
- When using "real" ice, avoid direct skin contact > 20 mins to prevent damage/frostbite of the skin. Check the skin frequently for excessive redness, blistering, or other signs of frostbite. When using the ice machine, it is okay to ice continuously as long as you check the skin frequently.

## **ACTIVITY**

- Elevate the operative leg to chest level whenever possible to decrease swelling.
- Do not place pillows under knees (i.e. do not maintain knees in a flexed or bent position), but rather place pillows under foot/ankle.
- Weightbearing as tolerated with crutch assist (if needed) of the surgical extremity with the brace locked in extension
- Do not engage in activities which increase knee pain/swelling (prolonged periods of standing or walking) over the first 7-10 days following surgery.





- NO driving until off narcotic pain medication, unless otherwise instructed.
- Air travel is permitted 14 days after surgery. Air travel and immobility increase the risk of blood clots. Unless you have been previously instructed to avoid aspirin products for medical reasons, or if you are under age 16, ensure that you are taking 81 mg baby aspirin twice daily beginning the day after surgery to minimize the risk of blood clot.

#### **BRACE**

- Keep brace always locked in full extension when upright or ambulating.
- Keep your brace locked and on always at nighttime and when sleeping until the first postoperative appointment.
- Brace straps may be loosened during use of ice machine if desired.

#### **EXERCISE**

- Knee stiffness and discomfort are normal following surgery.
- Begin exercises 3x daily (straight leg raises, calf pumps) unless otherwise instructed. See attached pictures of exercises on the last page for reference. If the exercises cause pain, stop, and try again later in the day.
- Do calf pumps (15-20) at regular intervals throughout the day to reduce the possibility of a blood clot in your calf.
- Formal physical therapy (PT) will begin after your first postoperative visit or no sooner than 10 days after surgery.

### DIET

- Begin with clear liquids and light foods (Jello, soup, etc.).
- Progress to your normal diet as tolerated.

### **APPOINTMENT**

Your postoperative appointment will be made prior to surgery. You will receive a reminder from the office prior to the visit. This will be 10-14 days after surgery at your surgeon's office.

# \*\*EMERGENCIES\*\*

Contact the practice hotline at 1-800-974-5633 if any of the following are present:

- Unrelenting pain, despite taking medications as prescribed.
- Fever (over 101°). It is normal to have a low-grade fever following surgery.
- Continuous drainage or bleeding from incisions (a small amount of drainage is expected)
- Difficulty breathing
- Excessive nausea/vomiting uncontrolled

DO NOT CALL THE HOSPITAL OR SURGICENTER FOR EMERGENCIES IF YOU HAVE A NEED THAT REQUIRES IMMEDIATE ATTENTION, PROCEED TO THE NEAREST EMERGENCY ROOM













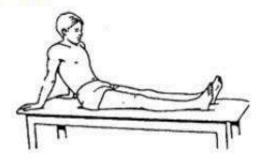






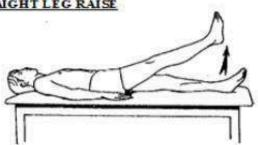
## **KNEE POST OPERATIVE EXERCISES**

## QUAD SETS




Tighten muscles on top of thigh by pushing knee down to floor Hold 1-2 seconds. Repeat 10-15 times Do 3 sessions per day:

## STRAIGHT LEG RAISE



Tighten muscle on front of thigh then lift leg 8-10 inches from floor keeping knee locked. Hold 1-2 seconds. Repeat 10-15 times Do 3 sessions per day.

## CALF PUMPS



Relax leg. Gently bend and straighten ankle. Move through full range of motion. Avoid pain. Hold 1-2 seconds. Repeat 10-15 times Do 3 sessions per day

## LEG HANGS WITH GRAVITY



Allow leg to hang w/ gravity and bend as to lerated for 60-90 seconds

Do 3x per day

